INDUCTORS

⊗TDK

Inductors for power circuits Wound metal SPM series



SPM6530 type



FEATURES

O Magnetic shield type wound inductor for power circuits using a metallic magnetic material.

O Compared to ferrite wound type inductors, it is possible to achieve large current, low Rdc, and compactness.

O Low inductance variance in high-temperature environments with good DC superimposition characteristics.

O Metallic magnetic material is used, and the structure has an integrated molded coil, so hum noise is lower than with core adhesive coils.

○ Operating temperature range: -40 to +125 °C (including self-temperature rise)

APPLICATION

O Note PCs, HDDs, servers, VRMs, compact power supply modules, other

PART NUMBER CONSTRUCTION



CHARACTERISTICS SPECIFICATION TABLE

L	Measuring D frequency		DC resistan	DC resistance		nt*	Part No.
(µH)	Tolerance	(kHz)	(m Ω)max.	(mΩ)typ.	lsat (A)typ.	ltemp (A)typ.	
0.25	±20%	100	2.31	2.10	28.5	23.0	SPM6530T-R25M230
0.47	±20%	100	3.63	3.30	20.5	20.0	SPM6530T-R47M170
0.68	±20%	100	5.39	4.90	16.6	16.0	SPM6530T-R68M140
1.0	±20%	100	7.81	7.10	14.1	13.0	SPM6530T-1R0M120
1.5	±20%	100	10.7	9.70	11.5	11.0	SPM6530T-1R5M100
2.2	±20%	100	19.1	17.3	8.4	8.2	SPM6530T-2R2M
3.3	±20%	100	29.7	27.0	7.3	6.8	SPM6530T-3R3M
4.7	±20%	100	39.4	35.8	6.2	5.6	SPM6530T-4R7M
6.8	±20%	100	53.3	48.4	4.0	4.0	SPM6530T-6R8M
10	±20%	100	72.5	65.9	3.8	3.6	SPM6530T-100M

* Rated current: smaller value of either lsat or Itemp.

Isat: When based on the inductance change rate (20% below the initial value)

Itemp: When based on the temperature increase (temperature increase of 40°C by self heating)

· The cleaning agent can not be used for these products.

Measurement equipment

Measurement item	Product No.	Manufacturer
L	4284A	Keysight Technologies
DC resistance	AX-111A	ADEX
Rated current Isat	4284A+42841A+42842C	Keysight Technologies

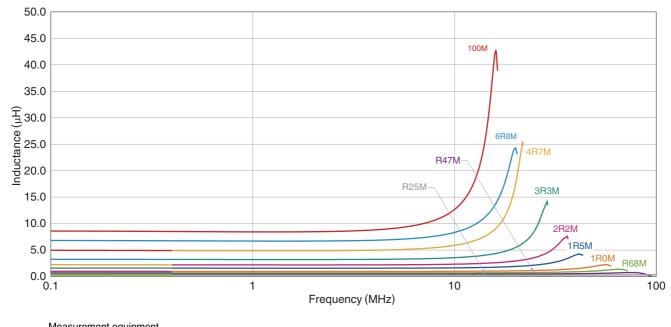
* Equivalent measurement equipment may be used.



Please be sure to request delivery specifications that provide further details on the features and specifications of the products for proper and safe use.
(1/4)
Please note that the contents may change without any prior notice due to reasons such as upgrading.
20210512

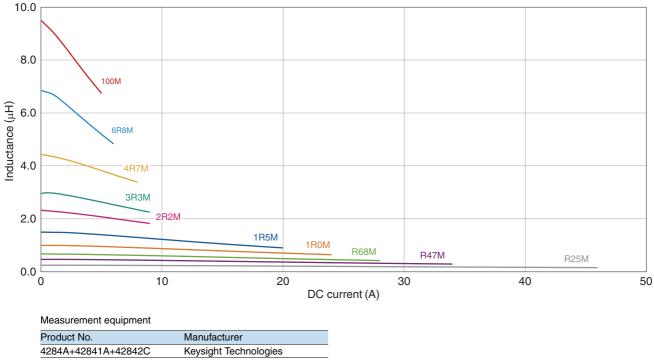
SPM6530 type

L FREQUENCY CHARACTERISTICS



Measurement equipment			
Product No.	Manufacturer		
4294A	Keysight Technologies		
* Equivalent measurement equipment may be used.			

■ INDUCTANCE VS. DC BIAS CHARACTERISTICS

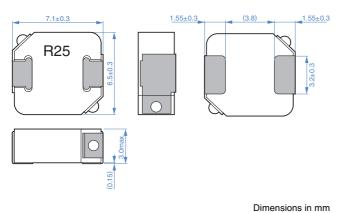


* Equivalent measurement equipment may be used.

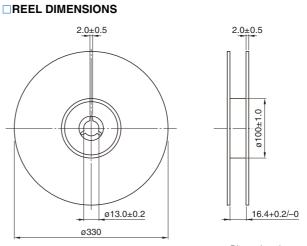
Please be sure to request delivery specifications that provide further details on the features and specifications of the products for proper and safe use.
(2/4)
Please note that the contents may change without any prior notice due to reasons such as upgrading.
20210512

SPM6530 type

SHAPE & DIMENSIONS

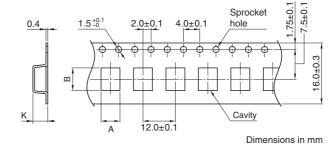


PACKAGING STYLE



Dimensions in mm

TAPE DIMENSIONS



Туре	A	В	K
SPM6530	7.4	7.6	3.6

Dimensions in mm

RECOMMENDED LAND PATTERN

1.85

3.7

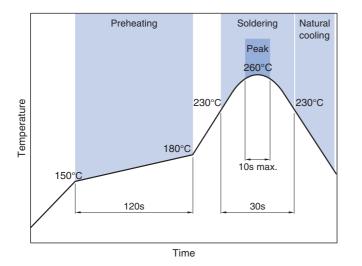
1.85

RECOMMENDED REFLOW PROFILE

TEMPERATURE RANGE, INDIVIDUAL WEIGHT

	Operating temperature range*	Storage temperature range**	Individual weight
	–40 to +125 °C	–40 to +125 °C	0.656 g
*	Operating temperature range includes self-temperature rise		

** The storage temperature range is for after the assembly.



Please be sure to request delivery specifications that provide further details on the features and specifications of the products for proper and safe use.
(3/4)
Please note that the contents may change without any prior notice due to reasons such as upgrading.
20210512

REMINDERS FOR USING THESE PRODUCTS

Before using these products, be sure to request the delivery specifications.

SAFETY REMINDERS

Please pay sufficient attention to the warnings for safe designing when using this products.

⚠ REM					
The storage period is within 12 months. Be sure to follow the storage conditions (temperature: 5 to 40°C, humidity: 10 to 75% RH o less). If the storage period elegands, the coldering of the terminal elegandon may deteriorate.					
If the storage period elapses, the soldering of the terminal electrodes may deteriorate.					
O Do not use or store in locations where there are conditions such as	s gas corrosion (salt, acid, alkali, etc.).				
 Before soldering, be sure to preheat components. The preheating temperature should be set so that the temperatur does not exceed 150°C. 	e difference between the solder temperature and chip temperature				
Soldering corrections after mounting should be within the range of If overheated, a short circuit, performance deterioration, or lifespar	-				
When embedding a printed circuit board where a chip is mounted to a set, be sure that residual stress is not given to the chip due t the overall distortion of the printed circuit board and partial distortion such as at screw tightening portions.					
Self heating (temperature increase) occurs when the power is turned ON, so the tolerance should be sufficient for the set therma design.					
 Carefully lay out the coil for the circuit board design of the non-mag A malfunction may occur due to magnetic interference. 	gnetic shield type.				
\bigcirc Use a wrist band to discharge static electricity in your body through	n the grounding wire.				
\bigcirc Do not expose the products to magnets or magnetic fields.					
\bigcirc Do not use for a purpose outside of the contents regulated in the d	elivery specifications.				
ment, industrial robots) under a normal operation and use conditio The products are not designed or warranted to meet the requireme ity require a more stringent level of safety or reliability, or whose fa person or property.	ment, personal equipment, office equipment, measurement equip-				
 (1) Aerospace/aviation equipment (2) Transportation equipment (cars, electric trains, ships, etc.) (3) Medical equipment (4) Power-generation control equipment (5) Atomic energy-related equipment (6) Seabed equipment (7) Transportation control equipment When designing your equipment even for general-purpose application tection circuit/device or providing backup circuits in your equipment.	 (8) Public information-processing equipment (9) Military equipment (10) Electric heating apparatus, burning equipment (11) Disaster prevention/crime prevention equipment (12) Safety equipment (13) Other applications that are not considered general-purpose applications 				

A Please be sure to request delivery specifications that provide further details on the features and specifications of the products for proper and safe use. Please note that the contents may change without any prior notice due to reasons such as upgrading. (4/4)