ACAR3705-SB-EVB

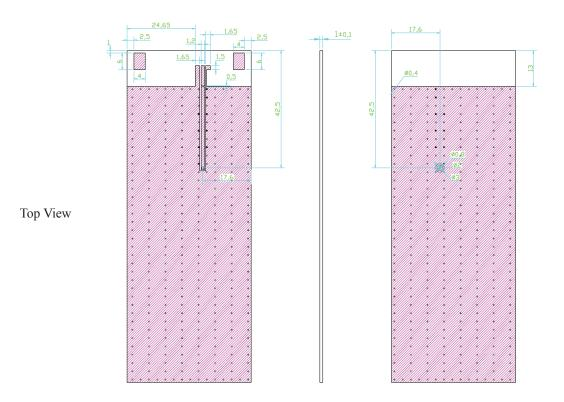
107.0 x 45.0 mm

Description

ACAR3705-SB-EVB Evaluation boards are designed to provide a means to facilitate engineering evaluation of the chip antenna : ACAR3705-SB-T working between . With a typical operating frequency range of $698 \sim 960$ MHz, the chip can be used for LPWA/NB-IoT/ Sub-Cellular Bands of 2G/3G/4G/LTE applications.

To evaluate the performance of antenna, calibrate the Vector Network analyzer (VNA) for the testing frequency band and connect the evaluation board to the calibrated port using the given SMA connector on the board.

Evaluation Board with Matching Circuits



Bottom View

Evaluation Board dimension: 107 x 45 mm

ABRACON[®]

5101 Hidden Creek Ln Spicewood TX 78669 Phone: 512-371-6159 | Fax: 512-351-8858 For terms and conditions of sales, please visit: www.abracon.com

REVISED: 09-2-19

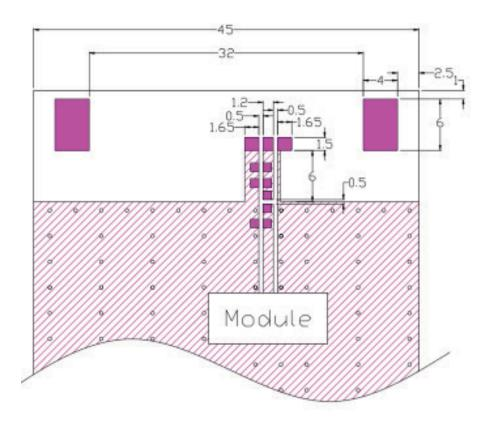
ABRACON IS ISO9001-2015 CERTIFIED

Unit: mm

ACAR3705-SB-EVB

107.0 x 45.0 mm

Chip Antenna Layout



Unit: mm



5101 Hidden Creek Ln Spicewood TX 78669 Phone: 512-371-6159 | Fax: 512-351-8858 For terms and conditions of sales, please visit: www.abracon.com

REVISED: 09-2-19

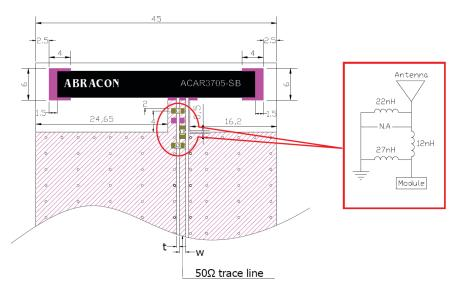
ABRACON IS ISO9001-2015 CERTIFIED

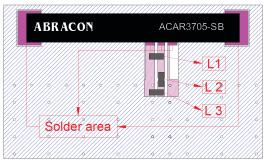
ACAR3705-SB-EVB


107.0 x 45.0 mm

Matching Network on EVB

Antenna matching network is designed using a combination of inductor and resistor near the input terminal.







| Circuit Symbol | Size | Description |
|----------------|------|-------------|
| L1 | 0402 | 22 nH |
| L2 | 0402 | 12 nH |
| L3 | 0402 | 27 nH |

Note:

- 1. White space around the chip antenna in "Chip Antenna Layout" represents the ground clearance area.
- 2. Desired clearance area: 45 x 14.5 mm
- 3. Width of the 50 Ω line is designed in accordance with the PCB thickness and material considered.
- 4. Matching network (Pi network) provided is in accordance with the EVB layout and matching will differ in the actual customer PCB depending on the layout.



5101 Hidden Creek Ln Spicewood TX 78669 Phone: 512-371-6159 | Fax: 512-351-8858 For terms and conditions of sales, please visit: www.abracon.com

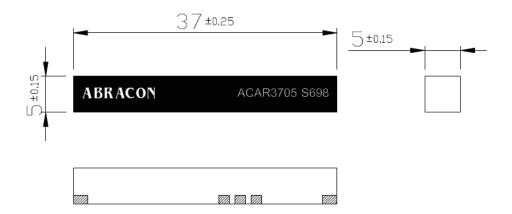
REVISED: 09-2-19

ABRACON IS ISO9001-2015 CERTIFIED

ACAR3705-SB-EVB

107.0 x 45.0 mm

Chip Antenna Dimension



Unit: mm

ATTENTION: Abracon LLC's products are COTS – Commercial-Off-The-Shelf products; suitable for Commercial, Industrial and, where designated, Automotive Applications. Abracon's products are not specifically designed for Military, Aviation, Aerospace, Life-dependent Medical applications or any application requiring high reliability where component failure could result in loss of life and/or property. For applications requiring high reliability and/or presenting an extreme operating environment, written consent and authorization from Abracon LLC is required. Please contact Abracon LLC for more information.



5101 Hidden Creek Ln Spicewood TX 78669 Phone: 512-371-6159 | Fax: 512-351-8858 For terms and conditions of sales, please visit: www.abracon.com

REVISED: 09-2-19

ABRACON IS ISO9001-2015 CERTIFIED