

(0475167281) **Kohs** Round Cable Snap-It[™]



Part Number: 0475167281

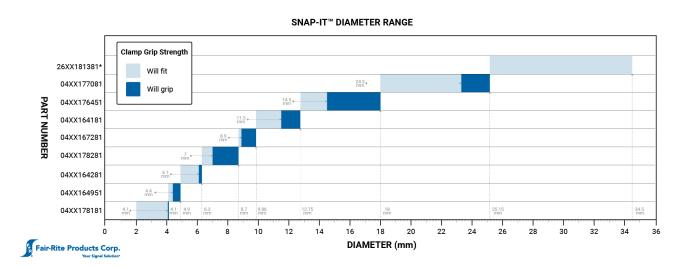
75 ROUND CABLE CORE ASSEMBLY

Explanation of Part Numbers: - Digits 1 & 2 = Product Class - Digits 3 & 4 = Material Grade

Round cable snap-it[™] can easily accommodate round cables or bundled wires with diameters from 2.5 mm (0.100) to 25.4 mm (1.000). These assemblies are available in four ferrite material classes to suppress differential or common-mode conducted EMI from 1 MHz into the GHz region. The polypropylene cases are meeting the RoHS restrictions of hazardous substances and have a flammability rating of UL 94 V-0.

Many of the snap-it[™] parts have round core equivalents. See Round Cable EMI Suppression Cores.

Round Cable Snap-ItTM Kits are available for each of the four suppression materials. 31 Snap-ItTM Kit (0199000030), 43 Snap-ItTM Kit (0199000031), 46 Core and Snap-ItTM Kit (0199000032) and 61 Snap-ItTM Kit (0199000033).



Catalog Drawing <u>3D Model</u>

The B dimension is the core inside diameter.

<u>Weight:</u> 33 (g)

Dim	mm	mm tol	nominal inch	inch misc.
A	23	+/- 1.5 0.906	0.906	
В	9.85	_	0.388 min	
С	39.5	+/- 2.0 1.555	1.555	
D	11.7	+/- 0.5 0.461	0.461	

Cable Inform	able Information				
Max Diameter	Max Dimension	Solid Equivalent	Flat Cable Cores		
9.85 9.85 0.388	_	2675626402	-		

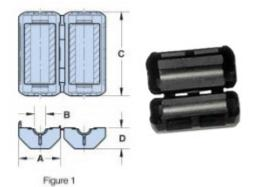


Chart Legend

+ Test frequency

•For solid cable cores, see Round Cable EMI Suppression Cores

Typical Impedance (Ω)		
200 kHz	15.3	
500 kHz ⁺	41	
1 MHz^+	78	
2 MHz	92	
5 MHz^+	62	

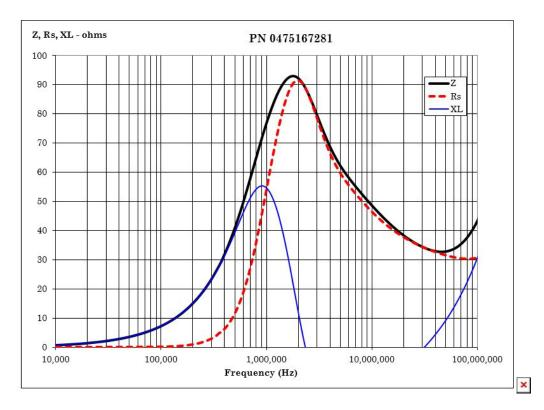
Round cable snap-it^m assemblies are controlled for impedances only. Minimum impedance values are specified for the + marked frequencies. The minimum impedance is typically the listed impedance less 20%.

Catalog Drawing

Single turn impedance tests for 31, 43 and 46 material cores are performed on the E4991A/HP4291B Impedance Analyzer. The 61 material parts are tested on the E4991A / HP4291B Impedance Analyzer and 75 material parts are tested on the E4990A Impedance Analyzer. Cores are tested with the shortest practical wire length.

Typical Impendance (Ω)		
200 kHz	17	
500 kHz	47	
1 MHz	92	
2 MHz	110	

Typical Impendance (Ω)		
5 MHz	67	



Fair-Rite Products Corp.One Commercial Row, Wallkill, New York 12589-0288888-324-7748845-895-2055Fax: 845-895-2629ferrites@fair-rite.com