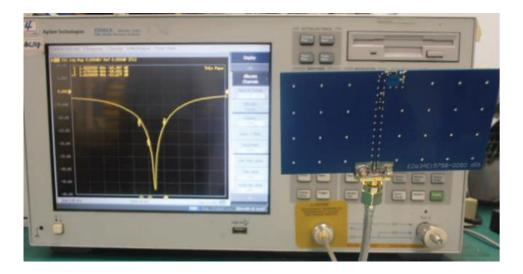
ACAR0301-SG3-EVB

Description

ACAR0301-SG3-EVB Evaluation boards are designed to provide a means to facilitate engineering evaluation of the chip antenna : ACAR0301-SG3-T working between 1561~1610 MHz. With a typical bandwidth of 49 MHz, the chip can be used for GNSS applications.

To evaluate the performance of antenna, calibrate the Vector Network analyzer (VNA) for the testing frequency band and connect the evaluation board to the calibrated port using the given SMA connector on the board.





5101 Hidden Creek Ln Spicewood TX 78669 Phone: 512-371-6159 | Fax: 512-351-8858 For terms and conditions of sales, please visit: www.abracon.com

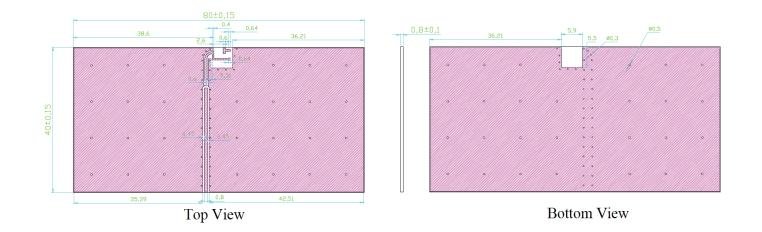
REVISED: 09-3-19

ABRACON IS ISO9001-2015 CERTIFIED

ACAR0301-SG3-EVB

80.0 x 40.0 mm

Evaluation Board with Matching Circuits



Evaluation Board dimension : 80 x 40 mm

Unit: mm



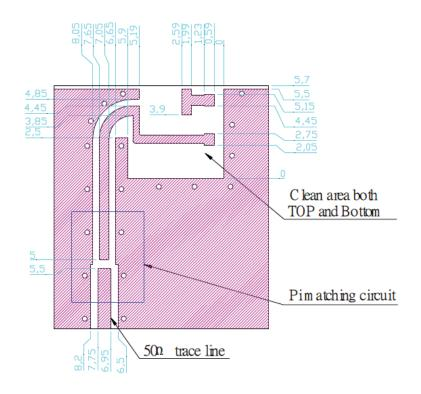
5101 Hidden Creek Ln Spicewood TX 78669 Phone: 512-371-6159 | Fax: 512-351-8858 For terms and conditions of sales, please visit: www.abracon.com

REVISED: 09-3-19

ABRACON IS ISO9001-2015 CERTIFIED

ACAR0301-SG3-EVB

Chip Antenna Layout



Unit: mm



5101 Hidden Creek Ln Spicewood TX 78669 Phone: 512-371-6159 | Fax: 512-351-8858 For terms and conditions of sales, please visit: www.abracon.com

REVISED: 09-3-19

ABRACON IS ISO9001-2015 CERTIFIED

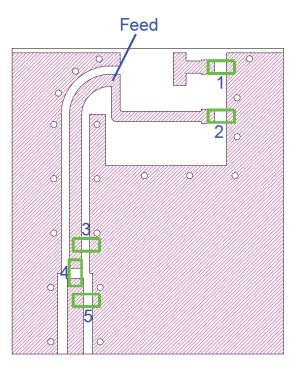
Downloaded from Arrow.com.

80.0 x 40.0 mm

ACAR0301-SG3-EVB

Matching Network on EVB

Antenna matching network is designed using a combination of capacitors near the input terminal.



Matching Circuit Component					
No.	1	2	3	4	5
Description	2 pF	1 pF	3.3 pF	0 Ω	NA

Note :

- 1. White space around the chip antenna in "Chip Antenna Layout" represents the ground clearance area.
- 2. Desired clearance area : 5.9 x 5.7 mm
- 3. Width of the 50 Ω line is designed in accordance with the PCB thickness and material considered.
- 4. Matching network (Pi network) provided is in accordance with the EVB layout and matching will differ in the actual customer PCB depending on the layout.



5101 Hidden Creek Ln Spicewood TX 78669 Phone: 512-371-6159 | Fax: 512-351-8858 For terms and conditions of sales, please visit: www.abracon.com

REVISED: 09-3-19

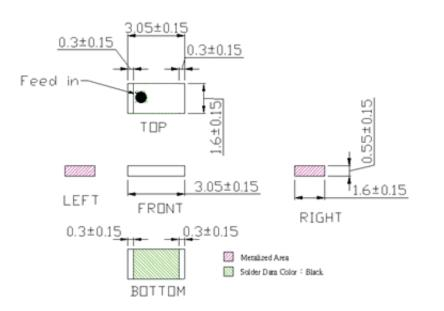
ABRACON IS ISO9001-2015 CERTIFIED

80.0 x 40.0 mm

ACAR0301-SG3-EVB

80.0 x 40.0 mm

Chip Antenna Dimension



Unit: mm

ATTENTION: Abracon LLC's products are COTS – Commercial-Off-The-Shelf products; suitable for Commercial, Industrial and, where designated, Automotive Applications. Abracon's products are not specifically designed for Military, Aviation, Aerospace, Life-dependent Medical applications or any application requiring high reliability where component failure could result in loss of life and/or property. For applications requiring high reliability and/or presenting an extreme operating environment, written consent and authorization from Abracon LLC is required. Please contact Abracon LLC for more information.



5101 Hidden Creek Ln Spicewood TX 78669 Phone: 512-371-6159 | Fax: 512-351-8858 For terms and conditions of sales, please visit: www.abracon.com

REVISED: 09-3-19

